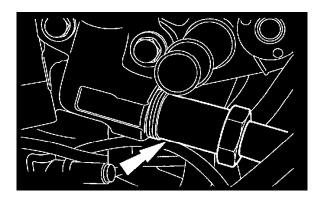
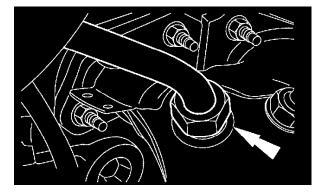
## EGR Tube: Service and Repair REMOVAL

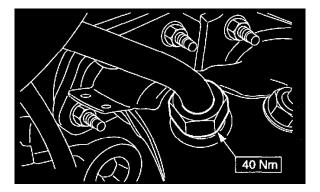
1. Remove the idle air control valve.

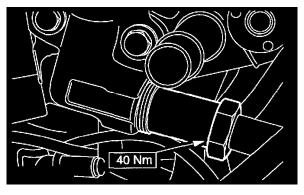


- 2. Disconnect the tube from the exhaust gas recirculation valve.
- 3. Raise and support the vehicle.4. Remove the engine splash shield.



5. Disconnect the exhaust gas recirculation valve tube and remove it.





## INSTALLATION

1. To install, reverse the removal procedure.